

LK-1903B Series

Computer-controlled, High-speed, Lockstitch, Button Sewing Machine



LK-1903BB (Bird's nest preventing / Shorter-thread remaining functions)



LK-1903B (Standard Type)

LK-1903B/BR35 (with button feeder)

Higher productivity. **Excellent seam quality.**



The active tension mechanism is provided with the machine as standard.

Higher productivity and Excellent seam quality.

Higher productivity.

 The machine achieves sewing speed of 2,700sti/min. The machine's starting, stopping, thread-trimming and automatic presser lifting speeds have been increased to significantly shorten total cycle time.

Excellent seam quality.

Needle thread grasping mechanism helps produce consistent knot tying at the beginning of sewing.

Many different sewing patterns.

- The machine is provided as standard with 50 different sewing patterns. The machine permits easy changeover of sewing patterns for effortless execution of an inexhaustible range of sewing specifications.
- The LK-1903B is also able to sew buttons using the same data used for the LK-1903 (Data in EP-ROM are enabled by conversion).

The machine is provided as standard with the active tension (electronic thread tension control mechanism).

- Since the machine is provided with an active tension mechanism, it is able to set a needle thread tension that matches various sewing conditions (such as thread, material and sewing speed) on the operation panel, store the data in memory and reproduce it.
- The needle thread tension can be separated according to stitching type or portion of a seam, such as the beginning part of the seam, base stitched part, zigzag stitched part and end of the seam (fastening stitch).
- When the operation panel is used in combination with the active tension, the needle thread tension can be set on a stitch-by-stitch basis. This helps eliminate undesired thread tension variations at a multi-layered part of a material or with sewing direction, thereby contributing to upgraded seam quality.



TABLE OF THE SEWING PATTERNS



Pattern No.	Stitch shape	Sewing thread (pcs.)	Standard length X (mm)	Standard length Y (mm)	Pattern No.	Stitch shape	Sewing thread (pcs.)	Standard length X (mm)	Standard length Y (mm)
1.34	E	6-6			18-44		6		
2.35	(E)	8-8			19.45		8		
3	E	10-10			20		10	3.4	0
4	E	12-12			21		12		
5.36	•	6-6			22		16		
6.37	13	8-8			23.46		6		
7	(11)	10-10			24		10	0	3.4
8	(13)	12-12			25	1	12		
9.38	(2)	6-6	3.4	3.4	26.47	(II)	6-6		
10.39	(2)	8-8			27	(II)	10-10	3.4	3.4
11	(2)	10-10			28.48	(t)	6-6	3.4	3.4
12-40	×	6-6			29	11	10-10		
13-41	×	8-8			30-49	♥	5-5-5		
14	*	10-10			31	3	8-8-8	3.0	2.5
15.42	x	6-6			32.50		5-5-5	3.0	2.5
16.43	*	8-8			33	(8-8-8		
17	*	10-10				-	•		•

*(1) Standard sewing lengths X and Y given above are given assuming that the scale is 100

(2) Use the patterns No. 34~50 with hole diameter 1.5mm or less

MODELS CLASSIFIED BY BUTTON SIZES

Model r	name		LK-1903B-301			
Button size			For extra-small button			
Outside diamete that can be adju		nm)	φ8~φ9 φ9~φ10 φ10~φ15			
Sewing size	Lengt	h (Y)	0~2.5	0~3.0	0~3.	.5
(mm)	Width	(X)	0~2.5	0~3.0	0~3.	.5
	Thickness (mm)			1.7 (2.2)	[
						*
Button clamp			M	AZ158070E	3B	G
jaw lever		Right	(MAZ158070BA)			F
(combination)	Part No.	Left		_		
					_	
			MAZ158080BB (MAZ158080BA) —			G
						F
						_
			_			_
N			1.6			
Needle hole guide (mm)	Α			(1.8)		
gaide (iiiii)						
$\phi^{B}_{A}\phi^{C}$	В			φ2.8		
()	С			φ1.6		
			M	AZ1580100	00	
A A	Part N	lo.	(14149900)			
A			_			
Feed plate			MAZ15502000 (□8.5)			
				n naronthoese (–



Auto-lifter mechanism utilizing a system.

- The machine is provided as standard with auto-lifter that uses a stepping-motor system. This helps reduce operator fatigue.
- It is also possible to change over the stroke of the auto-lifter from a onestep stroke to a double-step stroke, which offers easier positioning of a material on the machine. For the double-step stroke, an intermediate stopping height can be established on the operation panel.
- The work clamp foot lift can be set to a maximum of 13mm.

The sewing starting point can be corrected.

● The sewing starting point can be shifted in the X/Y direction. This enables the correction of a sewing pattern in accordance with the presser foot configuration.

Oil stains are eliminated.

- Thanks to our advanced dry-head technology, the frame (needle bar and thread take-up) no longer requires lubrication. This prevents the material from being stained with lubricating oil.
- Just a small quantity of clean oil is supplied from the oil tank to the hook.

Eco-friendly power saving

 An encoder is installed in the pulse motor, thereby achieving substantially improved power-consumption saving.

LK-1903B-301	LK-1903B-302			
For small button (accesso	For medium-size button			
φ10~φ20		φ10~φ20		
0~3.5		0~4.5		
0~3.5		0~4.5		
1.7 (2.2) (2.7)	2.0 (2.2) (2.7)			
(0.9)	*	(2.7)	*	
14148852	K	14149058	L	
(MAZ155070B0)	В	(MAZ155070B0)	В	
(MAZ156070B0)	С	(MAZ156070B0)	С	
(B25553720A0)	1_		_	
14148951	K	14149157	L	
(MAZ155080B0)	В	(MAZ155080B0)	В	
(MAZ156080B0)	С	(MAZ156080B0)	С	
(B25573720A0)	-	I	_	
(1.6) (1.8) (1.1)		1.6		
(φ3.5)	φ3.5			
(φ1.6)	φ2.0			
(MAZ15501000)				
(14149603)	MAZ15601000			
(D2426284Y00)				
MAZ15502000 (□8.5)		MAZ15602000 (□10)		

OPTION

Option	
For large button	
φ15~φ32	
0~6.5	
0~6.5	
2.7 (3.2)	
	*
MAZ157070BB	D
(MAZ157070BA)	Е
_	_
_	_
MAZ157080BB	D
(MAZ157080BA)	Ε
_	_
_	_
1.4	
φ3.5	
φ2.0	
MAZ15701000	
MAZ15702000 (□12.5)	

Model name	Option					
Button type	For sha	ank butto	on			
Max. sewing speed	1,500	Osti/min				
	Outside diamete	er	φ8	~φ20		
Button	Diameter of hole i	in button	φ1.5	or more		
configuration	Position of hole in button	1.5mm or more				
		_	A (mm)			
0	в	B (mm)	Min	Max		
Configuration of shank		1	4	9		
SHAHK	\mathcal{M}	3	3	8		
	A	_	7			
Pattern No.	18, 19, 20, 21, 22					

Optional part for shank button

Part No.	Name of part
14146054	Pick-up device complete
D1401M1YC0A	Needle bar (for TQ×1)
MAZ160170A0	Wiper (asm.)
40015434	Moving plate link A
14148209	Bushing
SL6030892TN (2 pcs.)	Screw
MAZ16015000	Button support link
SD0640321TP	Hinge screw
40010103	Connecting link
SL6040892TN (2 pcs.)	Screw
MAZ16021000	Needle hole guide
MTQ300B1400	Needle TQ×3 #14

STANDARD LIQUID CRYSTAL PANEL

- O Functional settings, such as pattern numbers and needle thread tensions can be established through the operation panel with ease. Distance between holes in a button can be easily changed by means of pattern enlargement/reduction feature.
- Standard sewing patterns can be assigned to pattern keys P1 to P50. Any of the sewing patterns assigned to the P1 to P25 pattern keys can be activated with a touch of the corresponding key. This means that workability is improved by assigning 25 sewing patterns that are most frequently used to those pattern keys.
- O As many as 99 different cycle sewing patterns, each of which combines a maximum of 99 different sewing patterns, can be stored in the memory.



IP-420U Operation panel provided with programmable functions

The IP-420U is a new operation panel configured with a "input function" not available in standard panel.

- O Input and edit data while observing the needle-entry points visually.
- The operator can easily check the shape of the pattern displayed on the wide liquid crystal panel.
- O Make minor adjustments to data quickly and efficiently. Overall use is easier than ever before
- O The memory storage capability of the main body of the sewing machine has been dramatically enhanced. Now the USB-ready main body of the sewing machine uses many different kinds of media. In addition to the Compact Flash card, the main body of the sewing machine is provided as standard with a USB connector. Now, data can be input/output to/from various kinds of media (SD (Secure Digital Card), CF (Compact Flash), SM (Smart Media), FD (floppy disks) etc.) by means of a USB thumb device and a card reader.



LK-1903B

Lockstitch, Botton Sewing Machine of standard type



LK-1903BB The world's first

Button sewing machine with the bird's nest preventing / shorter thread remaining functions which eliminates thread nipping work

Users who are conscious about the finished quality of products manually nip, with scissors, the thread remaining on the material after thread trimming at the end of sewing. Now, the button sewing machine with the bird's nest preventing/shorter thread remaining functions saves such users the trouble of nipping the thread, thereby preventing the sewing product from being damaged by manual thread-nipping with scissors.



The sewing machine eliminates so-called "bird's nests" (thread tangling in on the wrong side of the material at the beginning of sewing).

The thread is retained at the beginning of sewing and any excess thread is trimmed during sewing. As a result, the length of thread sewn in the seam is shortened, thereby achieving high-quality sewing performance while preventing thread from tangling in on the wrong side "of the material."



*Use #60-80 (TEX22-30) polyester spun thread

Length of thread remaining on the material at the end of sewing has been reduced to 2 mm or less*.

The newly-developed shorter-thread remaining mechanism trims the thread shorter after the regular thread trimming operation. Additionally, thread waste produced by thread trimming is withdrawn by suction. Thanks to this mechanism, the trouble of manual thread nipping is avoided. *Remaining length of thread varies with sewing conditions.




TABLE OF THE SEWING PATTERNS



Pattern No.	Stitch shape	Sewing thread (pcs.)	Standard length X (mm)	Standard length Y (mm)
1.34	1	6-6		
2.35		8-8		
3	\mathfrak{u}	10-10		
4		12-12		
5.36	1	6-6		
6.37	(1	8-8		
7	(13)	10-10	3.4	3.4
8	(1)	12-12		
9.38	(2)	6-6		
10.39	2	8-8		
11	(Z)	10-10		
12.40	*	6-6		
13-41	*	8-8		

Pattern No.	Stitch shape	thread (pcs.)	length	Standard length Y (mm)	
14	×	10-10			
15.42	*	6-6	3.4	3.4	
16-43	*	8-8	5.4	3.4	
17	*	10-10			
18-44		6			
19.45	(1)	8			
20		10	3.4	0	
21		12			
22		16			

MODELS CLASSIFIED BY BUTTON SIZES

Model name			LK-1903BB-301																		
Button size	Button size			For extra-small button			For small button (accessory)														
Outside diame that can be ad		(mm)	φ8~φ9	φ9~φ10	φ10~	φ15	φ10~φ20														
Sewing size	Leng	th (Y)	0~2.5	0~3.0	0~3	.5	0~3.5														
(mm)	Width	n (X)	0~2.5	0~3.0	0~3	.5	0~3.5														
	Thickness (mm)			1.7 (2.2)		*	1.7 (2.2) (2.7) (0.9)														
		ı				·	` '	*													
Button clamp	Part											Z158070E		G	14148852	K					
jaw lever .												Right	(MA	Z158070E	3A)	F	(MAZ155070B0)	В			
(combination)																			_	(MAZ156070B0)	С
																		_		_	(B25553720A0)
	No.		MAZ158080BB			G	14148951	K													
						Left	(MA	Z158080E	BA)	F	(MAZ155080B0)	В									
														Leit		_			(MAZ156080B0)	С	
				_			(B25573720A0)	_													
Needle hole guide (mm)	А			0			0														
(+)	В			_			_														
	С			φ2			φ2														
Ä	Part	No.	40146821				40146821														
Feed plate	Feed plate				40146828																
			*Parts shown in parentheses () are optional *: Engraved marker																		

LK-1903B/BR35Newly developed machine head, LK-1903B is adopted. LK-1903B/BR35 is now available.

- The machine achieves sewing speed of 2,700sti/min. The machine's starting, stopping, thread-trimming and automatic presser lifting speeds have been increased to significantly shorten total cycle time.
- With our original horizontal forced feed mechanism, the button carrier sets a button in position so that the operation is simplified. Furthermore, operator fatigue is reduced since what operator needs to do is only setting material and pressing a pedal.



LK-1903BS-311/BR35

MODELS CLASSIFIED BY BUTTON SIZES

Model name			LK-1903B-311/BR35	5	LK-1903B-312/BR35	,	
Button size			For small button	For medium-size button			
Outside diame			φ10~φ15		φ12~φ18		
Sewing size	Length	n (Y)	0~3.5		0~4.5		
(mm)	Width	(X)	0~3.5		0~4.5		
Thicknes (mm)		ness	1.7 (2.2)		2.7		
	()			*		*	
			14190458	Р	MAZ166070B0	J	
Button clamp jaw lever		Right	(MAZ165080B0)	Н	_	_	
(combination)	Part No.	ght	_	_	_	_	
			_	_	_	_	
			14190557	Р	MAZ166080B0	J	
		Left	(MAZ165080B0)	Н	_	_	
		¥	_	_	_	_	
			_	_	_	_	
Needle hole guide (mm)	А		1.6 (1.8)		1.6		
φB φC	В		φ3.5		φ3.5		
	С		φ1.6		φ2.0		
			MAZ15501000				
→H A	Part N	lo.	(14149603)		MAZ15601000		
			_				
Feed plate		MAZ15502000 (□8.5)	MAZ15602000 (□10)				

※Parts shown in parentheses () are optional. ★: Engraved marker

BUTTON CARRIER

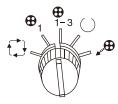
	F	or 4-hol	ed button	F	or 2-hol	ed button		
Configuration of button carrier	A A A A A A A A A A A A A A A A A A A				A A B			
	Distance A(mm): Distance between holes in button	Distance B(mm): Diameter of set pin	Part No.	Code	Distance A(mm): Distance between holes in button	Distance B(mm): Diameter of set pin	Part No.	Code
				Stan	dard			
	2.6	1.0	165-57902	Α	3.2	1.2	165-58009	В
				Opti	onal			
	2.0	1.0	165-90507	Q	2.0	1.0	165-87305	Е
	2.2	1.0	165-90606	R	2.2	1.0	165-87404	F
	2.4	1.0	165-88501	S	2.4	1.0	165-87503	G
	2.4	1.2	165-88600	Т	2.4	1.2	165-87909	L
	2.6	1.2	165-88709	J	2.6	1.0	165-87602	Н
	2.8	1.2	165-88808	٧	2.6	1.2	165-88006	М
	3.0	1.2	165-88907	W	2.8	1.0	165-87701	J
	3.0	1.5	165-89806	F1	2.8	1.2	165-88105	N
	3.1	1.0	165-87206	D	3.0	1.0	165-87800	K
	3.1	1.2	165-89004	Χ	3.0	1.2	165-88204	Р
	3.1	1.4	165-89202	Z	3.8	1.2	165-87107	С
	3.2	Tapered	165-89905	G1				
	3.6	1.2	165-90705	H1				
	4.0	1.2	165-89707	E1				

OPERATION PANEL

The variety of functions can be easily adjusted by the simplified operation panel.

Alarm lamp will be activated when problem is detected so that proper measures can be taken quickly.







Automatic supply mode

The machine and button feeder are connected and run together. It starts sewing a button by pressing a pedal, thread trimmer is activated after sewing a button, and button feeder sets the next button in position automatically. The machine repeats these operations with this mode.



Mode for individual


This mode is for the machine only. As button feeder will not be activated, this can be used as a standard button sewing machine.



Mode for small lots

1-3 Same as the automatic mode, but parts feeder will not be activated. It discharges the required amount of buttons in the index and sews buttons automatically. This is suitable for smaller lots.





SHAPE OF BUTTON (LK-1903B/BR35)

	Applicable button	Inapplicable carrier
Shape of button	1.2mm or more	1.2mm or less Button without indented part (concavoconvex shape button)
Remarks	Thickness of button should be 1.8~3.5mm.	Button with thin edge may not be fed by the button feeder.

OPTIONS

Magnet wiper

Windgilet Wiper			
Applicable model	Part No.	Description	Quantity
	40018334	Solenoid for wiper (asm.)	1
LK-1903B	SM6041150TP	Screw	2
	TA1250705R0	Rubber plug	1
	HX00123000C	Cable clip	4
	SL4041091SC	Screw	4

When you install magnet wiper on the machine head after factory shipment, a part of belt cover should be modified.

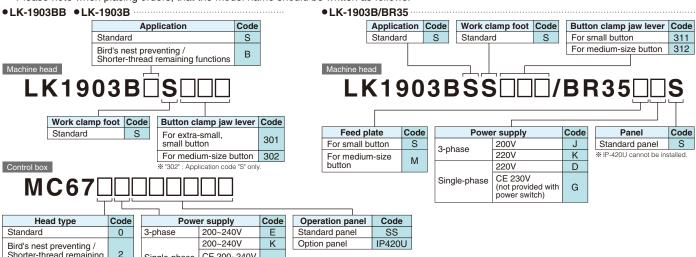
Model	Applicable model	Part No.	Description	
Q123	LK-1903B	MAQ123000A0	Button spacer (commonly used for men's	
Q124	LK-1903B/BR35	MAQ124000A0	wear and ladies' wear)	
Z099	LK-1903B	14134050	Button rising bar (asm.) (Attachment and removal are possible.)	
_	LK-1903B/BR35	_	For thick buttons (Thickness of button should be 2.5~5.0mm.)	

SPECIFICATIONS

Model name	LK-1903BB	LK-1903B	LK-1903B/BR35		
Max. sewing speed	2,700sti/min※				
Button size	Type: Round-shaped, flat button Size: φ8~φ20mm 301: φ8~φ20	Type: Round-shaped, flat button Size: $\phi 8 \sim \phi 32 \text{mm}$ 301: $\phi 8 \sim \phi 20$ 302: $\phi 10 \sim \phi 20$ OPTION: $\phi 15 \sim \phi 32$	Type: Round-shaped, flat button (2-holed, 4-holed) Size: φ9~20mm For small button: φ10~φ15mm For medium-sized button: φ12~φ18mm (Those that are smaller than φ10mm or larger than φ18mm must be specially ordered.) Thickness: 1.8~3.5mm		
Stitch length	0.1~10mm (0.1mm step)				
Needle bar stroke	45.7mm				
Lift of the work clamp foot	Max. 10mm	Max. 13mm	Max. 11mm		
Auto-lifter	Provided as standard (stepping motor type)				
Needle thread tension	Active tension (electronic thread tension control system)				
Needle (at the time of delivery)	DP×17 (#11)				
Hook	Standard shuttle hook				
Number of stitches that can be stored in memory	Max. 20,000 stitches				
Number of standard patterns	34 patterns 50 patterns				
Number of data that can be input	200 patterns				
Enlarging/Reducing facility	20~200%(1% step), Pattern enlargement /reduction can be done by increasing /decreasing the stitch length				
Memory medium	Internal-organs memory				
Bobbin thread counter	Provided as standard (up/down method)				
Bird's nest preventing / Shorter-thread remaining functions	Provided	_	_		
Supplying and sorting of button	_	_	Vibration system		
Button feed	_	_	Horizontal forced button-feed mechanism		
Button feed mode	_	_	Automatic feed mode, non-feed mode, and small-lot sewing mode		
Lubrication	Hook: minute-quantity lubrication				
Lubricating oil	JUKI New Defrix Oil No.2 (equivalent to ISO VG32)				
Sewing machine motor	Compact AC servomotor (direct-drive system)				
Power consumption	250VA	250VA	320VA		
Weight	Machine head (include motor) 42kg, Control box 5.1kg	Machine head (include motor) 42kg, Control box 5.1kg	131kg (include machine head, table and BR35)		

WHEN YOU PLACE ORDERS

Please note when placing orders, that the model name should be written as follows:



JUKI ECO PRODUCTS

Shorter-thread remaining

The LK-1903B Series is an eco-friendly product which complies with JUKI ECO PRODUCTS standards for protecting the environment



- ●The sewing machine complies with the "Juki Group Green Procurement Guidelines" on the use of hazardous substances, which is stricter than other restrictions, such as those of the RoHS Directive.
- This sewing machine reduces power consumption by 15% as compared with the conventional models. For details of JUKI ECO PRODUCTS, refer to: http://www.juki.co.jp/eco_e/index.html

KThe RoHS Directive is an EU Directive limiting the use of 6 hazardous substances (lead, hexavalent chromium, mercury, cadmium, PBB and PBDE) in electrical and electronic equipment.

The Juki Green Procurement Guideline is the voluntarily established criteria to eliminate not only the aforementioned six substances, but also other ones which also adversely affect the environment



● To order, please contact your nearest JUKI distributor.

Registered Organiz The Scope of the or the Reg ment, design, of industrial s and industrial



SEWING MACHINERY BUSINESS UNIT

2-11-1, TSURUMAKI, TAMA-SHI, TOKYO 206-8551, JAPAN PHONE: (81) 42-357-2254

FAX: (81) 42-357-2274 http://www.juki.com

CE 200~240V

Ν

Single-phase

* Specifications and appearance are subject to change without prior notice for improvement.

* Read the instruction manual before putting the machine into service to ensure safety.

* This catalogue prints with environment-friendly soyink on recycle paper.

JUKI ITALIA S.p.A. 20020 Lainate MI - Via Bergamo, 4 Tel. 02937579.1 - Fax uffici 0293570164 Fax ricambi 0293571066

http://www.juki.it - E-mail: info@juki.it

^{※ &}quot;sti/min" stands for "Stiches per Minute"
※ CompactFlash™ or CFA specification compatible media

Compactriash™ of CFA specification Compatible fields.

"CompactFlash™" is a registered trademark of SanDisk Corporation, U.S.A.

Other company names and product names/brand names are trademarks or